



AUSTRALIA'S NEWEST GOLD PRODUCER

APAC 121 Conference 17 - 19 March 2021

IMPORTANT NOTICE



No reliance:

This presentation is a document that has been prepared by Ora Banda Mining Limited ("Company", "OBM" or "Ora Banda") for the purpose of providing a company and technical overview to interested investors. None of the Company, nor any of its related bodies corporate, their respective directors, partners, employees or advisers or any other person ("Relevant Parties") makes any representations or warranty to, or takes responsibility for, the accuracy, reliability or completeness of the information contained in this document, to the recipient of this document ("Recipient"), and nothing contained in it is, or may be relied upon as, a promise or representation, whether as to the past or future. Recipients of the document must make their own independent investigations, consideration and evaluation. By accepting this document, the Recipient agrees that if it proceeds further with its investigations, consideration or evaluation of investing in the Company, it will make and rely solely upon its own investigations and inquiries, and not upon this document.

Limited disclosure:

The information in this presentation does not purport to be complete, nor does it contain all the information that would be required in a disclosure statement or prospectus prepared in accordance with the Corporations Act 2001 (Cth). It should be read in conjunction with the Company's other periodic and continuous disclosure announcements lodged with the Australian Securities Exchange, which are available at www.asx.com.au.

Seek your own advice:

This presentation is not a recommendation to acquire Company shares and has been prepared without taking into account the individual objectives, financial situation or needs of interested individuals. Before making an investment decision prospective investors should consider the appropriateness of the information having regard to their own objectives, financial situation and needs and seek appropriate financial, legal, taxation and other appropriate advice. Except to the extent prohibited by law, the Relevant Parties disclaim all liability that may otherwise arise due to any of this information being inaccurate or incomplete. By obtaining this document, the Recipient releases the Relevant Parties from liability to the Recipient for any loss or damage that it may suffer or incur arising directly or indirectly out of or in connection with any use of or reliance on any of this information, whether such liability arises in contract, tort (including negligence) or otherwise.

No offer to acquire Company shares:

This presentation is not, and should not be considered, an invitation to acquire Company shares or any other financial products, and neither this document nor any of its contents will form the basis of any contract or commitment. In particular, this document does not constitute any part of any offer to sell, or the solicitation of an offer to buy, any securities in the United States or to, or for the account or benefit of any 'US person' as defined in Regulation S under the U.S. Securities Act of 1993 ("Securities Act of 1993 ("Securities Act or the securities laws of any state or other jurisdiction of the United States, and may not be offered or sold in the United States or to any US person without being so registered or pursuant to an exemption from registration.

Forward-looking statements:

This presentation contains forward-looking statements which may be identified by words such as "believes", "estimates", "expects', "intends", "would", or "should" and other similar words that involve risks and uncertainties. These statements are based on an assessment of present economic and operating conditions, and on a number of assumptions regarding future events and actions that, as at the date of this presentation, are expected to take place.

Such forward-looking statements are not guarantees of future performance and involve known and unknown risks, uncertainties, assumptions and other important factors, many of which are beyond the control of the Company, the Directors and management of the Company. These and other factors could cause actual results to differ materially from those expressed in any forward-looking statements.

The Company has no intention to update or revise forward-looking statements, or to publish prospective financial information in the future, regardless of whether new information, future events or any other factors affect the information contained in this presentation, except where required by law.

The Company cannot and does not give assurances that the results, performance or achievements expressed or implied in the forward-looking statements contained in this presentation will actually occur and investors are cautioned not to place undue reliance on these forward-looking statements.

Competent Person Statements

The information in this presentation that relates to exploration results, and the Riverina, Riverina South, Waihi, Golden Eagle, Sand King, Missouri and Callion Mineral Resources is based on information compiled under the supervision of Mr Andrew Czerw, an employee of Ora Banda Mining Limited, who is a Member of the Australian Institute of Mining and Metallurgy. Mr Czerw has sufficient experience which is relevant to the style of mineralisation and type of deposit under consideration and to the activity which he is undertaking to qualify as a Competent Person as defined in the 2012 Edition of the 'Australasian Code for Reporting of Exploration Resources and Ore Reserves'. Mr Czerw consents to the inclusion in the report of the matters based on this information in the form and context in which it appears.

Sand King, Missouri, Riverina Riverina South, Waihi, Golden Eagle, and Callion Mineral Resources are reported in accordance with the JORC Code (2012). The Company confirms that it is not aware of any new information or data that materially affects the information included in the original market announcements dated 15 December 2016 (Missouri) and 3 January 2017 (Sand King), 2 December 2019 (Riverina), 4 February 2020 (Golden Eagle), 15 May 2020 (Callion), 9October 2020 (Riverina South) and restated in market announcement 'Davyhurst Gold Project - Ore Reserve Update' dated 26 May 2020. The Company further confirms that all material assumptions and technical parameters underpinning the Mineral Resource estimates in the relevant market announcements continue to apply and have not materially changed.

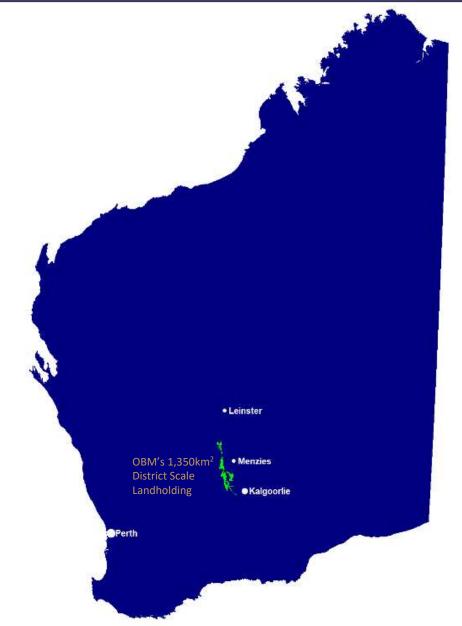
Mineral Resources other than Sand King, Missouri, Riverina, Riverina, Riverina South, Waihi, Golden Eagle and Callion, were first reported in accordance with the JORC 2004 code in Swan Gold Mining Limited Prospectus released to the market on 13 February 2013. Mineral Resources other than Sand King, Missouri, Riverina, Riverina, Riverina South, Waihi, Golden Eagle and Callion have not been updated to comply with JORC Code (2012) on the basis that the information has not materially changed since it was first reported.

The information in this presentation that relates to Ore Reserves is based on information compiled by Mr Geoff Davidson, who is an independent mining engineering consultant, and has sufficient relevant experience to advise Ora Banda Mining Limited on matters relating to mine design, mine scheduling, mining methodology and mining costs. Mr Davidson has sufficient experience which is relevant to the style of mineralisation and type of deposit under consideration and to the activity which he is undertaking to qualify as a Competent Person as defined in the 2012 Edition of the 'Australasian Code for Reporting of Exploration Results, Mineral Resources and Ore Reserves'. Mr Davidson is a Fellow member of the Australasian Institute of Mining and Metallurgy. Mr Davidson is satisfied that the information provided in this statement has been determined to a feasibility level of accuracy, based on the data provided by Ora Banda Mining Limited. Mr Davidson consents to the inclusion in the presentation of the matters based on his information in the form and context in which it appears.

INVESTMENT HIGHLIGHTS



- Australia's newest gold producer first gold poured 7 February 2021
- Financially robust project¹
 - 5.2 year mine life
 - 81kozpa average annual gold production
 - A\$68.8M average annual free cash flow (at A\$2,550/oz gold price)
- Fully funded and debt-free
 - \$32.6 million cash and no debt at 31 December 2020
 - \$15.0 million facility terms agreed with CBA
- Operations underpinned by high grade Ore Reserve
 - Mining Reserve of 6.1Mt @ 2.4 g/t for 460,000oz Au²
- Pre-Production Construction & Mining Programs Completed
 - Two operating mines on line (Riverina Open Pit & Golden Eagle underground)
 - Process plant operational and 1.2Mtpa nameplate performance testing complete
 - Continuing to build ore stocks
- Mineral Resource of 24.3Mt @ 2.8g/t for 2.2Moz Au²
 - Ongoing exploration program targeting upgrades to Resource classification
- Significant regional exploration potential in "District Scale" land holding
 - 1,350km² of highly prospective greenstone belt with ~200 strike km

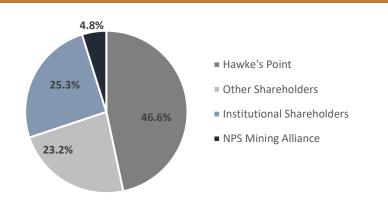


CORPORATE OVERVIEW



Ora Banda Mining (ASX:OBM)		
Share Price (8 March 2020)	A\$/share	\$0.26
Shares on issue	M	842.2
Options on issue	M	39.9
Market Capitalisation	A\$M	219.0
Cash (31 December 2020)	A\$M	32.6
Debt (31 December 2020)	A\$M	-
Enterprise Value	A\$M	186.4

Shareholders



Board of Directors	
Peter Mansell Non-executive Chairman	 Corporate lawyer with over 40 years' experience Currently Non-executive Chairman of Energy Resources of Australia Limited (Rio Tinto)
David Quinlivan Managing Director	 Mining engineer with significant mining and executive leadership experience Currently Non-executive Chairman of Silver Lake Resources Limited
Keith Jones Non-executive Director	 Chartered accountant with 38 years' industry experience Former Chairman of Deloitte Australia and currently Chairman of Coda Minerals Ltd
Mark Wheatley Non-executive Director	 Chemical engineer and former investment banker with +30 years in the mining industries Non-executive Chairman of Prospect Resources Ltd
Management	
Peter Nicholson* Chief Executive Officer	 Mining engineer with over 25 years of mining, private equity and executive leadership Currently non executive director of Ausenco Ltd
Tony Brazier Chief Financial Officer	 Chartered accountant and senior finance professional with over 20 years' experience across a range of industries including mining & metals, oil & gas, infrastructure and manufacturing
Andrew Czerw GM Resource Development	 Highly experienced geoscience professional with over 30 years of significant senior management experience in Australia and overseas
Brendan Fyfe General Counsel	 Highly experienced legal professional with over 20 years of significant resource industry experience in Australia and overseas
Derek Byrne GM Operations	 Highly experienced mining professional with over 35 years of significant mine leadership experience in both Australia and overseas

^{*} Commencing April 2021



COMPELLING FINANCIAL METRICS¹



Recap of Key DFS Metrics

- DFS base case undertaken at A\$2,100/oz gold price
 - Significant upside to current gold price environment
- At OBM's "Base Case" gold price of A\$2,100/oz Au, the Davyhurst Gold Project is forecast to deliver:
 - Post-tax free cash flow of A\$175 million
 - Average annual free cash flow of A\$35 million
 - Rapid payback of 14 months
 - Post-tax NPV_{6%} of A\$137 million
 - Post-tax IRR of 109% @ A\$2,550/oz Au
- Carried forward tax losses of A\$281 million (30 June 2020):
 - Increases free cash flow in the early years

Key DFS Outcomes	Unit	Base Case	Spot Case	
Gold price	A\$/oz	2,100	2,550	
Gold produced (LOM)	Koz	41	8	
Gold produced (annual average – LOM)	Koz/yr	81		
Gold head grade (LOM, Ore Reserve)	g/t Au	2.4		
Gold recovery (LOM)	%	90.3		
Pre-production capital cost (including contingencies)	A\$M	45.1		
Project payback	Months	14	7	
All-in sustaining costs (AISC) (LOM)	A\$/oz	1,566	1,578	
Cash costs (C1) (LOM)	A\$/oz	1,42	27	
Project free cashflow (post-tax)	A\$M	174.6 357.8		
Post-tax NPV (6% discount rate)	A\$M	137.4	290.7	
Post-tax IRR	%	109.3	237.8	

Operating Costs	LOM (A\$/t)	LOM (A\$/oz)
Mining (including road haulage & ROM loading)	74.0	1,082
Processing	20.1	293
Site General & Administration	3.5	51
Cash costs (C1)	97.6	1,427
Royalties	3.6	53
Sustaining capital	0.2	3
Corporate & exploration (including tenement rents & rates)	5.8	84
AISC	107.2	1,566

CAPITAL PROGRAM COMPLETED WITHIN BUDGET



Recap of Capital Works Program

- Processing plant
 - direct procurement and remedial site works program to enable the processing plant to operate at its nameplate 1.2 Mtpa capacity
 - indirect costs including off site project management, engineering design and temporary site facilities
- Infrastructure:
 - Davyhurst camp upgrade & Riverina camp installation
 - Installation of LNG facilities and new power station
 - Communications upgrade
 - Maintenance of site roadways
 - Process and potable water bore field upgrades
 - Tailings storage facility works
- First fills and spares
 - Procurement, delivery and site storage of first fills including grinding media and initial plant chemicals (cyanide, lime, caustic, oxygen LPG).
 - Procurement, delivery and site storage of critical operational and rotable spares for the processing plant
- Mining
 - Open Pit all works associate with establishing site infrastructure at Riverina, mobilising of earthmoving fleet, clearing of the open pit, waste dump and other mine site areas, haul road construction and open pit mining activities through to 31 January 2021.
 - Underground all works associate with establishing site infrastructure at Golden Eagle, mobilising of mining fleet, dewatering the underground workings, rehabilitation of all underground working areas and underground mining activities through to 31 January 2021

Pre-Production Capital Costs	DFS A\$M	28 Feb A\$M	Forecast A\$M
Processing plant – direct costs	8.7	7.6	8.7
Processing plant – indirect costs	2.6	3.7	3.7
Infrastructure / Miscellaneous Sustaining Capital	10.4	9.0	9.0
First fills, spare parts	2.1	1.6	2.2
Development capital expenditure	23.8	21.9	23.6
Pre-production mining costs	19.3	20.6	20.6
Pre-production capital cost	43.1	42.5	44.2
Contingency (processing plant & infrastructure)	2.0		0.9
Total pre-production capital costs	45.1	42.5	45.1

PRODUCER WITH NEAR TERM +80KOZPA TARGET¹

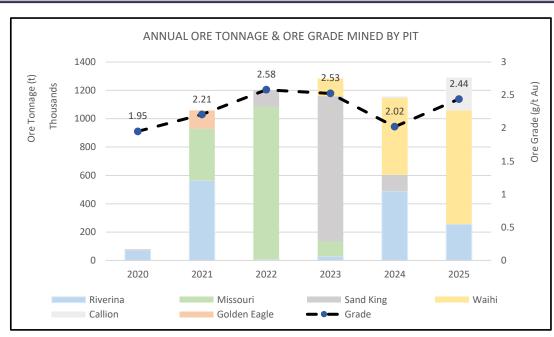


Current Operational Status

- 81koz average annual gold production
 - Production target of 481koz over current 5.2 year mine life
- Project works delivered on schedule and within budget:
 - Riverina O/P & Golden Eagle U/G operational
 - process plant operational and 1.2Mtpa nameplate capacity performance test criteria met
 - first gold poured Q1, 2021
 - currently in process plant ramp up period
 - full process plant throughput rate scheduled from April 2021
 - planning for commencement of mining operations at Missouri in progress
- Multiple production sources underpin long-life operation at Davyhurst
 - Six deposits contribute to the current 5.2-year mine plan, all within 50km of Davyhurst plant

Near Term / Near Mine Opportunities

 Potential open pit extensions and strong underground Mineral Resources of 0.5 Moz Au² (3.7 Mt @ 4.4 g/t Au) provides opportunity for near term mine-life extensions beyond current designs



Deposit	Mineral Resource ¹	Mining Reserve ¹
Riverina	3.7 Mt @ 2.7 g/t for 322 koz	1.4 Mt @ 1.8 g/t for 81 koz
Sand King	2.5 Mt @ 3.5 g/t for 286 koz	1.3 Mt @ 2.6 g/t for 110 koz
Missouri	2.1 Mt @ 3.4 g/t for 227 koz	1.5 Mt @ 2.6 g/t for 130 koz
Waihi	2.5 Mt @ 2.6 g/t for 206 koz	1.5 Mt @ 2.3 g/t for 110 koz
Callion	0.7 Mt @ 4.9 g/t for 107 koz	0.24 Mt @ 2.6 g/t for 21 koz
Golden Eagle	0.4 Mt @ 3.9 g/t for 49 koz	0.13 Mt @ 3.8 g/t for 16 koz
TOTAL	11.9 Mt @ 3.1 g/t for 1.2 Moz	6.1 Mt @ 2.4 g/t for 460 koz

^{1.} Refer to ASX Announcement dated 30 June 2020

Refer to Appendix A & B - Mineral Reserve and Mining Resource Statement for further details The above statement may contain rounding adjustments.

LONG TERM INFRASTRUCTURE IN PLACE



- Significant infrastructure in place to support current and future operations includes:
 - administration, technical services and emergency response buildings at Davyhurst
 - site offices with associated outbuildings and infrastructure at Riverina and Golden Eagle
 - extensive core shed and sample facilities
 - primary communications facilities to all operating areas
 - two camps
 - 172 person camp at Davyhurst (with approval to expand to 250 rooms)
 - 64 person camp at Riverina
 - extensive haul road network
 - 2 airstrips (Callion and Riverina)
 - licensed process & potable water bore fields with associated pipe networks:
 - process water (55 l/s)
 - potable water (5 l/s)
 - 1.2Mtpa CIL process plant with associated maintenance workshops, storage facilities and tailings storage facility at Davyhurst
- Ongoing optimisation investigations and trade-off studies in progress



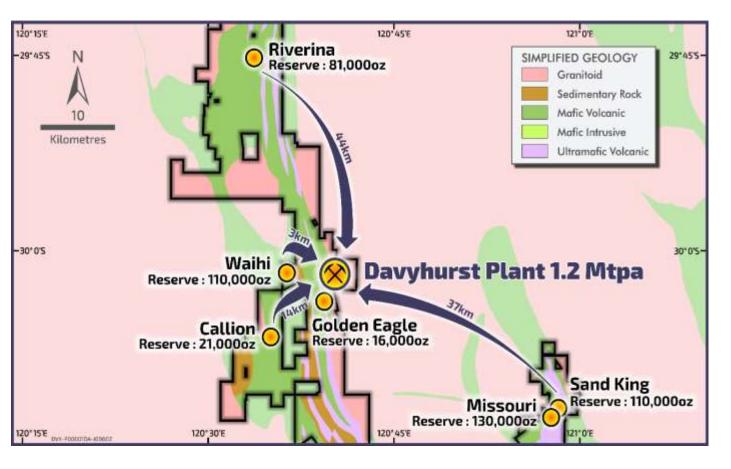


MINE DEVELOPMENT PROGRAM



SIX KEY DEPOSITS UNDERPIN MINE PRODUCTION¹





1. Riverina (Open Pit & Underground) – 44km from Davyhurst

- Resource 3.7 Mt @ 2.7 g/t for 322 koz¹
 - **Open Pit** (3.0 Mt @ 1.9 g/t for 183 koz) + **Underground** (0.7 Mt @ 5.9 g/t for 139 koz)
- Ore Reserve 1.4 Mt @ 1.8 g/t for 81 koz²
- Mineralisation remains open at depth, along strike and down plunge

2. Golden Eagle (Underground) – 2km from Davyhurst

- Resource 0.4 Mt @ 3.9 g/t for 49 koz¹
- Ore Reserve 0.1 Mt @ 3.8 g/t for 16 koz²
- Substantial development complete (mine developed to 150m vertical depth)
- Down plunge drilling confirms mineralisation is open

3. Missouri (Open Pit & Underground) - 37 km from Davyhurst

- Resource 2.1 Mt @ 3.4 g/t for 227 koz¹
- Ore Reserve 1.5 Mt @ 2.6 g/t for 130 koz1

4. Sand King (Open Pit & Underground) - 37 km from Davyhurst

- Resource 2.5 Mt @ 3.5 g/t for 286 koz¹
- Ore Reserve 1.3 Mt @ 2.6 g/t for 110 koz1
- · Underground potential remains below pits

5. Waihi (Open Pit & Underground) - 3 km from Davyhurst

- Resource
 2.5 Mt @ 2.6 g/t for 206 koz¹
 - **Open Pit** (2.1 Mt @ 2.4 g/t for 159 koz) + **Underground** (0.4 Mt @ 3.8 g/t for 47 koz)
- Ore Reserve 1.5 Mt @ 2.3 g/t for 110 koz1
- Underground potential remains below pits

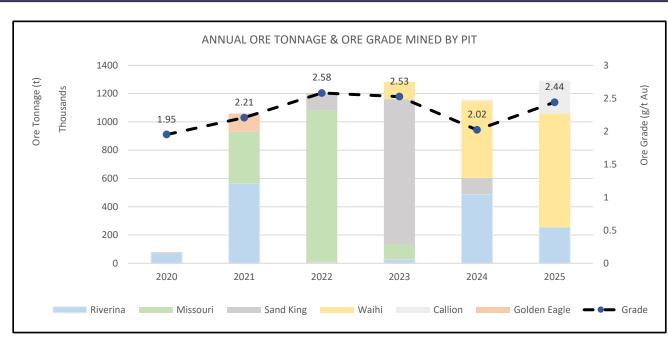
6. Callion (Open Pit & Underground) - 14 km from Davyhurst

- Resource 0.7 Mt @ 4.9 g/t for 107 koz¹
- Ore Reserve 0.2 Mt @ 2.6 g/t for 21 koz1
- High grade underground potential

SIX KEY DEPOSITS UNDERPIN MINE PRODUCTION



- Mine plan based on Ore Reserve of 6.1Mt @ 2.4g/t Au for 460koz Au¹
- Conventional approach to mining method and schedule
- Mining of the five open pits and one underground area is scheduled to be carried out in phases to optimise cash flow over the 5+ year life of the project:
 - First phase of mining involves Riverina open pit and Golden Eagle underground.
 - Preliminary planning to commence mining operations in the Siberia area at Missouri open pit is currently in progress
 - Mining at Sand King open pit is scheduled to follow mining at Missouri
 - Subsequent mining will then involve successive cutbacks at Riverina, Waihi and Callion
- Ongoing resource definition drilling programs, focussing on near mine infill drilling that will seek to upgrade existing resources



RIVERINA OPEN PIT MINING OPERATIONS






GOLDEN EAGLE UNDERGROUND OPERATIONS





PROCESS PLANT IN OPERATION





INFRASTRUCTURE – LNG FACILITY





INFRASTRUCTURE – RIVERINA CAMP



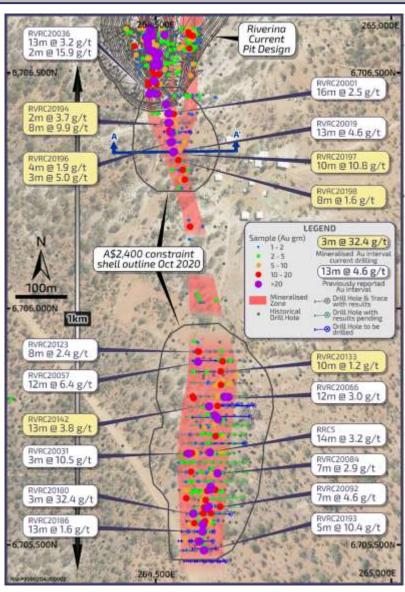




RESOURCE DEFINITION AND EXPLORATION

RIVERINA SOUTH - AN ADVANCED NEAR MINE PROSPECT





Riverina South & UG Prospects – Adjoins & Below Riverina Open Pit

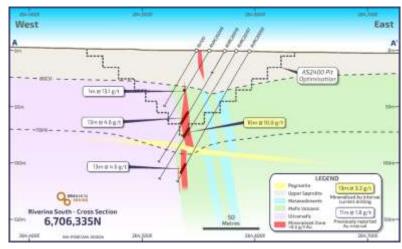
- Confirmed extension to Riverina Main Lode mineralisation, remains open along strike to the south and at depth
- Maiden resource estimate of 650kt @ 2.1 g/t for 43koz announced

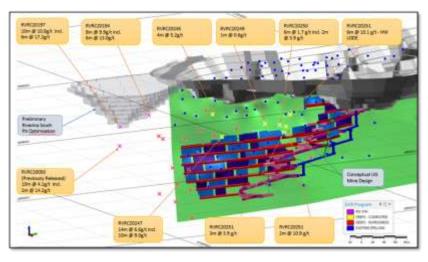
Recent Open Pit Results¹

- 10.0m @ 10.8 g/t from 80m (including 6.0m @ 17.3 g/t)
- 8.0m @ 9.9 g/t from 69m (including 6.0m @ 13.0 g/t)
- 8.0m @ 7.7 g/t from 16m (including 4.0m @ 14.5 g/t)
- 13.0m @ 4.59 g/t from 63m (Including 3.0m @ 10.1 g/t)
- 13.0m @ 3.23 g/t from 37m (Including 2.0m @ 15.8 g/t)
- 13.0m @ 3.8 g/t from 5m

Recent Underground Results¹

- 14.0m @ 6.6 g/t from 148m (including 10.0m @ 9.0 g/t)
- 6.0m @ 10.1 g/t from 96m (hanging wall lode)
- 2.0m @ 10.9 g/t from 126m
- 4.0m @ 5.2 g/t from 88m





EXPLORATION POTENTIAL – MULTIPLE REGIONAL PROSPECTS





Large landholding covering 1,350km² and many kms of prospective strike

Tenement consolidation occurred in 2007, but no coherent exploration effort undertaken as yet

High priority targets include well-defined but poorly-tested prospect-scale gold occurrences

Exploration drilling recommenced in January. Multiple (100+) drill ready regional targets identified

Recent Exploration Results¹

Young Australian

- 4.0m @ 6.18 g/t from 36.0m
- 4.0m @10.78 g/t from 44.0m
- 4.0m @3.82 g/t from 137.0m

Flame Prospect

- 2.0m @ 19.22 g/t from 58.0m
- 9.0m @ 5.53 g/t from 64.0m; including 7.0m @ 6.9g/t
- 3.0m @ 8.19 g/t from 80.0m
- 5.0m @ 2.01 g/t from 98.0m
- 1.0m @ 9.15 g/t from 72.0m

Mt Ida Project

- 5.0m @ 4.45 g/t from 23m
- 6.0m @ 5.0g/t g/t from 69m
- 5..0m @ 3.20 g/t from 76.0m

Drilling Programs in Progress FY21

Aircore Drilling - 18,000m

- Mulline Trend Young Australia, Sunraysia
- Santalum
- 5ку
- South Pole
- Ida Gem

RC Drilling – 10,000m


- Mulline North
- Palmerston East
- Callion Cross
- Riverina North
- Dave Lode

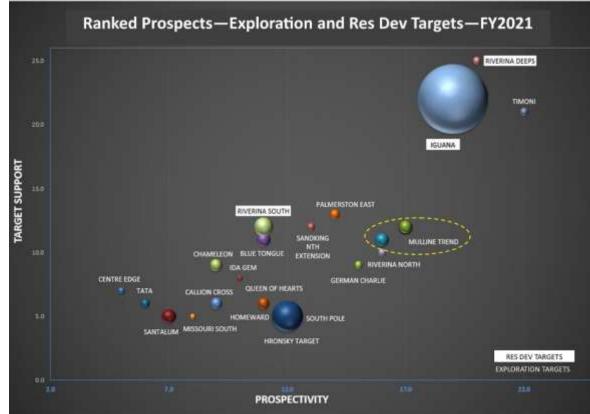
EXPLORATION POTENTIAL – MULTIPLE REGIONAL PROSPECTS



TARGETS - Exploration & Resource Development

- "Target Support" defines current understanding and confidence in the target
- "Prospectivity" defines the potential of the target
- Size of the bubble represents the potential size of the target (larger bubble = larger potential ounces)





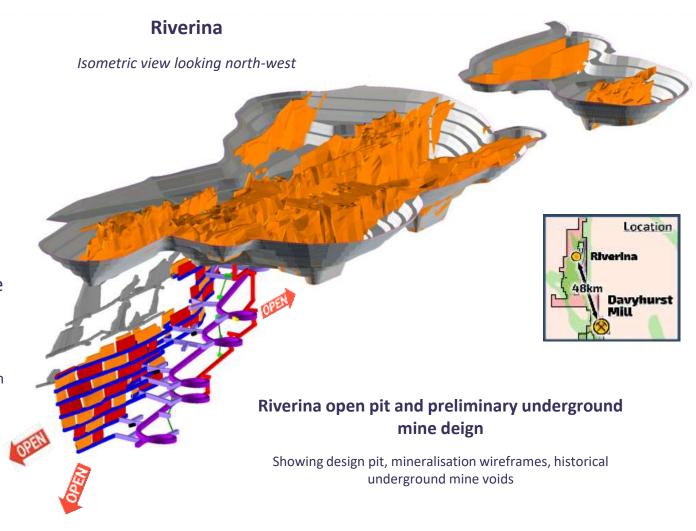


1 RIVERINA



Riverina - Open Pit & Underground

- Resource 3.7 Mt @ 2.7 g/t for 322 koz¹
 - Open Pit 3.0 Mt @ 1.9 g/t for 183 koz
 Underground 0.7 Mt @ 5.9 g/t for 139 koz
- Ore Reserve <u>1.4 Mt @ 1.8 g/t for 81 koz²</u>
- Located 48 km from Davyhurst Process Plant
- Considerable scope to grow resource and reserve base
 - Underground mining evaluation study in progress
 - Confirmed extension to Riverina Main Lode mineralisation at Riverina South (immediately south of the current pit), remains open along strike to the south and at depth



- Refer to Appendix A & B Mineral Reserve and Mining Resource Statement for further details The above statement may contain rounding adjustments.
- 2. Refer to ASX announcement dated 2 December 2019 for further information. For further drilling details refer to the OBM website at www.orabandamining.com.au

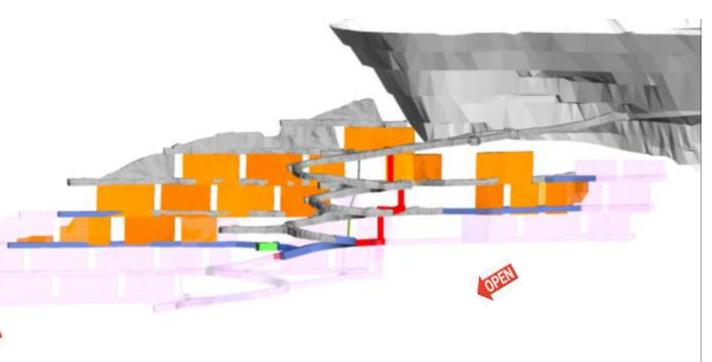
GOLDEN EAGLE



Golden Eagle - Underground

- Resource
 0.4 Mt @ 3.9 g/t for 49 koz¹
- Ore Reserve <u>0.1 Mt @ 3.8 g/t for 16 koz²</u>
- Located 2 km from Davyhurst Process Plant
- Substantial development complete (mine developed to 150m vertical depth)
- Down plunge drilling confirms mineralisation is open
- Significant resource definition drilling program planned from underground locations to upgrade Inferred Resource

Golden Eagle Long Section



^{1.} Refer to Appendix A & B - Mineral Reserve and Mining Resource Statement for further details The above statement may contain rounding adjustments.

^{2.} Refer to ASX announcement dated 8 April 2020. For further drilling details refer to the OBM website at www.orabandamining.com.au

3 MISSOURI



Missouri - Open Pit & Underground

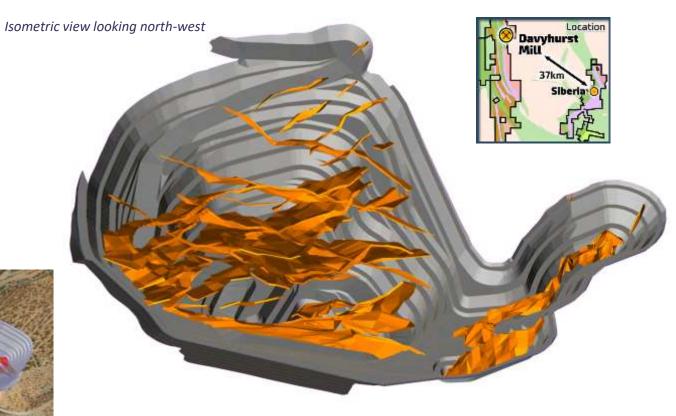
Resource 2.1 Mt @ 3.4 g/t for 227 koz¹

• Ore Reserve <u>1.5 Mt @ 2.6 g/t for 130 koz²</u>

Located 37 km from Davyhurst Process Plant

Missouri 800m

Missouri



Missouri Mine Design

Showing pit design & mineralisation wireframes

Isometric view looking north-west

^{1.} Refer to Appendix A & B - Mineral Reserve and Mining Resource Statement for further details The above statement may contain rounding adjustments.

^{2.} Refer to ASX announcement dated 15 December 2016. For further drilling details refer to the OBM website at www.orabandamining.com.au

4 SAND KING



Davyhurst


Sand King - Open Pit & Underground

Resource
 2.5 Mt @ 3.5 g/t for 286 koz¹

• Ore Reserve <u>1.3 Mt @ 2.6 g/t for 110 koz²</u>

Located 37 km from Davyhurst Process Plant

Underground potential remains below pits



Sand King Mine Design

Showing pit design & mineralisation wireframes

Isometric view looking north-west

Sand King Long Section

Showing pit design resource blocks

Long Section view looking north-east

^{1.} Refer to Appendix A & B - Mineral Reserve and Mining Resource Statement for further details The above statement may contain rounding adjustments.

^{2.} Refer to ASX announcement dated 3 January 2017. For further drilling details refer to the OBM website at www.orabandamining.com.au

5 WAIHI

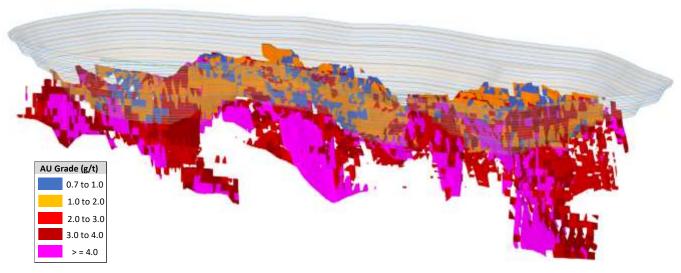


Waihi - Open Pit & Underground

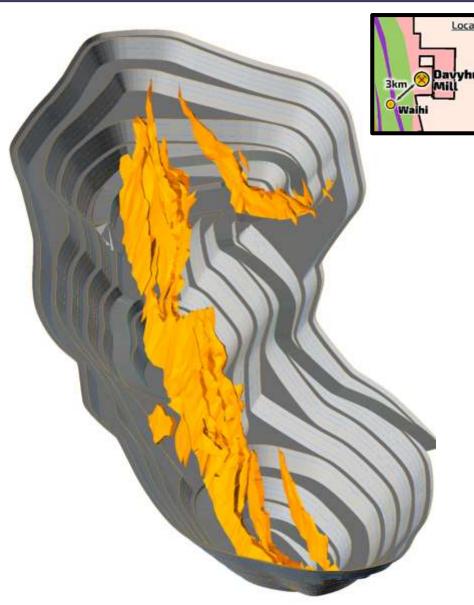
• Resource 2.5 Mt @ 2.6 g/t for 206 koz¹

Open Pit 2.1 Mt @ 2.4 g/t for 159 koz
Underground 0.4 Mt @ 3.8 g/t for 47 koz

- Ore Reserve 1.5 Mt @ 2.3 g/t for 110 koz²
- Located 3 km from Davyhurst Process Plant
- Underground potential remains below pits



- 1. Refer to Appendix A & B Mineral Reserve and Mining Resource Statement for further details The above statement may contain rounding adjustments.
- . Refer to ASX announcement dated 30 June 2020. For further drilling details refer to the OBM website at www.orabandamining.com.au

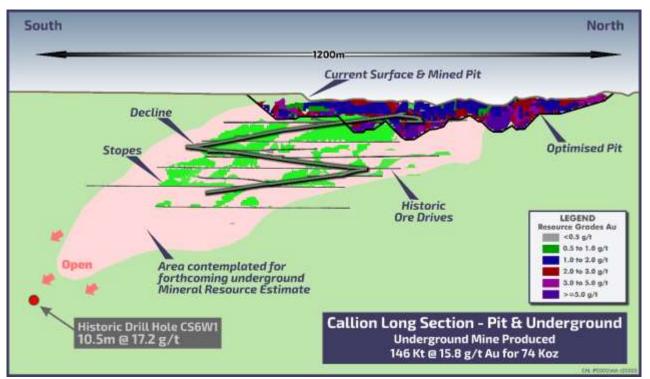


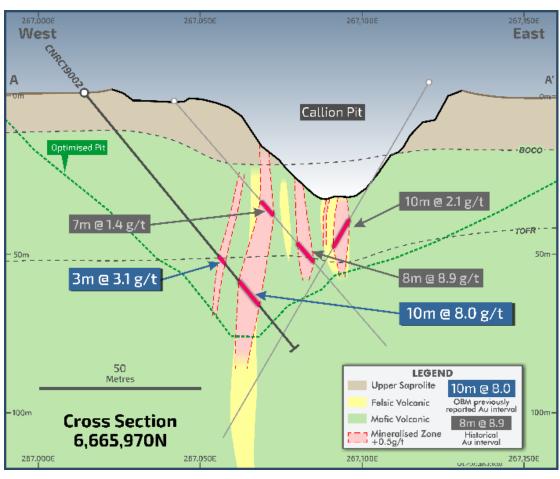
6 CALLION



Callion - Open Pit & Underground

- Resource 0.7 Mt @ 4.9 g/t for 107 koz¹
- Ore Reserve <u>0.2 Mt @ 2.6 g/t for 21 koz</u>²
- Located 14 km from Davyhurst Process Plant
- High grade underground potential





- 1. Refer to Appendix A & B Mineral Reserve and Mining Resource Statement for further details The above statement may contain rounding adjustments.
- 2. Refer to ASX announcement dated 30 June 2020. For further drilling details refer to the OBM website at www.orabandamining.com.au

APPENDIX A – ORE RESERVE TABLE



PROJECT	PROVED		PROE	BABLE	TOTAL MATERIAL			
1,10,220.	('000t)	('000t) (g/t Au)		(g/t Au)	('000t)	(g/t Au)	('000oz.)	
Sand King	-	-	1,300	2.6	1,300	2.6	110	
Missouri	-	-	1,500	2.6	1,500	2.6	130	
Riverina Open Pit	-	-	1,400	1.8	1,400	1.8	81	
Golden Eagle	-	-	130	3.8	130	3.8	16	
Waihi	-	-	1,500	2.3	1,500	2.3	110	
Callion	-	-	240	2.6	240	2.6	21	
TOTAL	-	-	6,100	2.4	6,100	2.4	460	

Notes

- 1. The table contains rounding adjustments to two significant figures and does not total exactly.
- 2. This Ore Reserve was estimated from practical mining envelopes and the application of modifying factors for mining dilution and ore loss.
- 3. For the open pit Ore Reserve dilution skins were applied to the undiluted LUC Mineral Resource estimate at zero grade. The in-pit global dilution is estimated to be 29% at Sand King, 43% at Missouri, 22% at Riverina, 13% at Waihi and 23% at Callion all of which were applied at zero grade. The lower dilution at Riverina, Waihi and Callion reflecting the softer lode boundary and allows for inherent dilution within the lode wireframe. All Inferred Mineral Resources were considered as waste at zero grade.
- 4. The Open Pit Ore Reserve was estimated using incremental cut-off grades specific to location and weathering classification. They range from 0.54 g/t to 0.69 g/t Au and are based on a price of A\$2100 per ounce and include ore transport, processing, site overheads and selling costs and allow for process recovery specific to the location and domain and which range from 85% (Sand King fresh ore) to 95%.
- 5. Approximately 100,000 t at 1.8 g/t at Riverina was downgraded from Proved to Probable due to uncertainty at the time surrounding metallurgical recovery. Subsequent test work estimated the Riverina recoveries to be 90.1%, 97.6% and 94.3% for oxide, transition and fresh, respectively.
- 6. The underground Ore Reserve was estimated from practical mining envelopes derived from expanded wireframes to allow for unplanned dilution. A miscellaneous unplanned dilution factor of 5% at zero grade was also included. The global dilution factor was estimated to be 32% with an average grade of 0.77 q/t Au.
- 7. The underground Ore Reserve was estimated using stoping cut-off of 2.7 g/t Au which allows for ore drive development, stoping and downstream costs such as ore haulage, processing, site overheads and selling costs. An incremental cut-off grade of 0.7 g/t Au was applied to ore drive development and considers downstream costs only. Cut-off grades were derived from a base price of A\$2100 per ounce and allow for an assumed process recovery of 92%. Subsequent test work estimated the Golden Eagle fresh recovery to be 90.6%

APPENDIX B - MINERAL RESOURCE TABLE



PROJE	СТ		MEAS	SURED	INDIC	ATED	INFE	RRED	то	TAL MATER	IAL
1 11032		Cut-Off	('000t)	(g/t Au)	('000oz.)						
GOLDEN EAGLE		2.0	-	-	247	4.1	146	3.4	393	3.9	49
LIGHTS OF ISRAEL		3.0	-	-	74	4.3	180	4.2	254	4.2	34
MAKAI SHOOT		1.0	-	-	1,985	2.0	153	1.7	2,138	2.0	137
	Open Pit	0.5	-	-	1,948	2.4	131	2.9	2,079	2.4	159
WAIHI	Underground	2.0	-	-	188	3.7	195	4.0	383	3.8	47
	TOTAL		-	-	2,136	2.5	326	3.5	2,462	2.6	206
Central Davyhur	st Subtotal		-	-	4,442	2.4	805	3.3	5,247	2.5	427
LADY GLADYS		1.0	-	-	1,858	1.9	190	2.4	2,048	1.9	125
	Open Pit	0.5	116	1.8	2,694	1.8	183	3.0	2,993	1.9	183
RIVERINA AREA	Underground	2.0	-	-	226	5.7	502	6.1	728	5.9	139
	TOTAL		116	1.8	2,843	1.8	685	5.3	3,721	2.7	322
	Open Pit	0.5					523	1.8	523	1.8	30
RIVERINA SOUTH	Underground	2.0					122	3.3	122	3.3	13
	TOTAL						645	2.1	645	2.1	43
FOREHAND		1.0	-	-	386	1.7	436	1.9	822	1.8	48
SILVER TONGUE		1.0	-	-	155	2.7	19	1.3	174	2.5	14
SUNRAYSIA		1.0	-	-	175	2.1	318	2.0	493	2.0	32
Riverina-Mulline	Subtotal		116	1.8	5,494	1.9	2,293	3.0	7,903	2.3	583
	Open Pit		-	-	1,252	3.4	128	3.3	1,380	3.4	150
SAND KING	Underground	0.5	-	-	438	3.7	698	3.8	1,136	3.7	136
	TOTAL	2.0	-	-	1,690	3.5	826	3.7	2,516	3.5	286
	Open Pit		-	-	1,460	3.4	17	3.5	1,477	3.4	160
MISSOURI	Underground	0.5	-	-	364	3.4	258	3.4	622	3.4	68
	TOTAL	2.0	-	-	1,824	3.4	275	3.4	2,099	3.4	227
PALMERSTON / CA	AMPERDOWN	1.0	-	-	118	2.3	174	2.4	292	2.4	23
BEWICK MOREING		1.0	-	-	-	-	50	2.3	50	2.3	4
BLACK RABBIT		1.0	-	-	-	-	434	3.5	434	3.5	49
THIEL WELL			-	-	-	-	18	6.0	18	6.0	3
Siberia Subtotal			-	_	3,632	3.4	1,777	3.5	5,409	3.4	592
	Open Pit	0.5	-	-	241	3.7	28	1.6	269	3.5	30
Callion	Underground	2.0	-	-	255	6.0	156	5.5	411	5.8	77
	TOTAL		-	-	496	4.9	184	4.9	680	4.9	107
Callion Subtotal			-	_	496	4.9	184	4.9	680	4.9	107
FEDERAL FLAG		1.0	32	2	112	1.8	238	2.5	382	2.3	28
SALMON GUMS		1.0	-	-	199	2.8	108	2.9	307	2.8	28
WALHALLA		1.0	-	-	448	1.8	216	1.4	664	1.7	36
WALHALLA NORT	Н	1.0	_	-	94	2.4	13	3.0	107	2.5	9
MT BANJO		1.0	-	-	109	2.3	126	1.4	235	1.8	14
MACEDON		1.0	-	-	-	-	186	1.8	186	1.8	11
Walhalla Subtot	al	2.0	32	2.0	962	2.1	887	2.0	1,881	2.1	125
IGUANA	w	1.0	- 32	-	690	2.1	2,032	2.0	2,722	2.0	175
LIZARD		1.0	106	4	75	3.7	13	2.8	194	3.8	24
Lady Ida Subtota	al	0	106	4.0	765	2.3	2,045	2.0	2,916	2.1	199
Luay lua Jubitota	al		300	2.7	15.800	2.5	8.000	2.8	24.000	2.6	2.030

PROJECT		MEASURED		INDICATED		INFERRED		TOTAL MATERIAL		
	Cut-Off	('000t)	(g/t Au)	('000t)	(g/t Au)	('000t)	(g/t Au)	('000t)	(g/t Au)	('000oz.)
BALDOCK	-	-	-	136	18.6	0	0.0	136	18.6	81
METEOR	-	-	-	-	-	143	9.3	143	9.3	43
WHINNEN	-	-	-	-	-	39	13.3	39	13.3	17
Mount Ida Total		-	-	140	18.6	180	10.2	320	13.8	140
Combined Total		300	2.7	15,900	2.6	8,200	3.0	24,300	2.8	2,170

Notes:

- The Missouri, Sand King, Riverina, Riverina South, Waihi, Callion & Golden Eagle Mineral Resources have been updated in accordance with all relevant aspects of the JORC code 2012, and initially released to the market on 15 December 2016 & 26 May 2020 (Missouri), 3 January 2017 & 26 May 2020 (Sand King), 2 December 2019 & 26 May 2020 (Riverina), 4 February 2020 (Waihi), 15 May 2020 & 29 June 2020 (Callion) & 8 April 2020 (Golden Eagle) and 9 October 2020 (Riverina South).
- 2. All Mineral Resources listed above, with the exception of the Missouri, Sand King, Riverina, Riverina South, Waihi, Callion & Golden Eagle Mineral Resources, were prepared previously and first disclosed under the JORC Code 2004 (refer Swan Gold Mining Limited Prospectus released to the market on 13 February 2013). These Mineral Resources have not been updated in accordance with JORC Code 2012 on the basis that the information has not materially changed since it was first reported.
- 3. The Riverina, Riverina South, Waihi, Sand King, Missouri and Callion Open Pit Mineral Resource Estimates are reported within a A\$2,400/oz pit shell above 0.5g/t. The Riverina, Waihi, Sand King, Missouri, Callion and Golden Eagle Underground Mineral Resource Estimates are reported from material outside a A\$2,400 pit shell and above 2.0 g/t.
- 4. The values in the above table have been rounded.

